We are so much

When we work together.

Neighbourhood Safety Plan

Your go-to guide for neighbourhood safety and accessing essential resources, whether you live, learn, work, or play in the N8Y area.

Developed in partnership through the Substance Supports in Neighbourhoods Accessed through Police Partnerships 'SSNAPP' initiative.

This resource is based on information gathered from residents, businesses, and local organizations in June of 2024. Information may be subject to change.

To access all Neighbourhood Safety Plans, visit **WWW.SSnapp.ca**

SSNAPP Substance Neight Comm

Substance Supports.

Neighbourhood Resources.

Community Partnerships.







Who Do I Call?

A Bystander's Blueprint



Call 911 for emergencies needing police, fire, or ambulance help or if there is immediate threat to life or bodily harm, violence, weapons, or a medical emergency. Available 24/7



Call 311 for city information, requests about municipal programs, and non-emergency services including parks and recreation, street issues, needle disposal, and more.

Text: **311**

Email: 311@citywindsor.ca Online: www.311online.ca App: download 'Windsor 311'



Call 211 for help with programs and services in your area, including mental health, housing, and employment. Available 24/7

Email: info@211southwestontario.ca Online: www.211southwest.ca



Windsor Police Service Non-Emergency Line

Call 519-258-6111 for non-emergency police help or to file a report.

For example, filing a noise complaint either by phone or online.

Email: info@windsorpolice.ca Online: www.windsorpolice.ca



Windsor and Essex County Crime Stoppers Call 519-258-8477 to report a crime or leave a tip anonymously.

Disclaimer: This Neighbourhood Safety Plan is designed for residents in Windsor, Ontario to provide general guidelines, support strategies, and information to help promote a safer community environment. The recommendations and strategies are provided as general guidance and may not be suitable for every individual or situation. The creators of this Neighbourhood Safety Plan do not guarantee the effectiveness of it or any of its components and are not responsible for any outcomes or consequences resulting from its use. These materials are intended for informational purposes only and is not a substitute for professional medical, psychological, or legal advice. In the event of an emergency, call 911 immediately.

What Can I Do?

Encountering Someone Experiencing a Mental Health Crisis

SIGNS

The person might be upset, confused, or talking to themselves. They could be pacing, crying, or showing signs of distress.

ACTIONS A Ensure Your Safety First. Stay Calm, Keep a Safe Distance, or Walk Away if You Feel Unsafe.

Call 911 If There's Immediate Danger.

If You Feel Safe and Comfortable to Help, Consider **These Steps:**

- Listen to the Person and Show You Care. "I can see that this is really hard for you."
- Offer Support, Not Solutions. "It's OK to feel this way. Let's find a way through it together."
- Use Non-Threatening Body Language. Face them and nod to show you're listening.
 - Use Non-Stigmatizing Language. Stigma can shape opinions and stop people from getting help. "What you're going through is real and important" is a good way to avoid blame.
- Call 911 if There Are Safety Risks to the Person or Others, or Threats of Self-Harm or Harm to Others.
- Share Information About Local Mental Health Resources, Available on Page 11.
- Follow Up with the Person if Possible.



For Immediate **Mental Health Support:**

Call Community Crisis Services at 519-973-4435

Call or text the **Suicide Crisis Helpline** at 988.

Visit the Mental **Health and Addictions Urgent Crisis Centre** at 1030 Ouellette. 519-257-5111 ext. 77968.

Call 911 or go to your nearest emergency department if you're facing immediate safety risks or feel like you're a threat to yourself or others. Available 24/7.

Non-Emergency? Call the Windsor Crisis Response Team (CRT) at 519-255-6700 ext. 4203 to help people presenting symptoms of mental illness, substance use, behavioural disorders, or people in acute crisis situations within the City of Windsor.



Encountering Someone Experiencing a Substance Use Crisis

SIGNS

The person could be unconscious or showing signs of an overdose (e.g., difficulty walking, blue or grey lips or nails, very small pupils, cold and clammy skin, confused, snoring/gurgling sounds).

ACTIONS

- ▲ Ensure Your Safety First. Stay Calm, Keep a Safe Distance, or Walk Away if You Feel Unsafe.
- Call 911 if There's Immediate Danger.

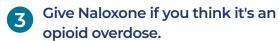
If You Feel Safe and Comfortable to Help, Consider These Steps:



Call 911 Immediately.

In an overdose emergency, call 911 right away. The Good Samaritan Drug Overdose Act offers some legal protection for people who experience or witness an overdose and call 911. Learn more in the resources section at www.wecoss.ca





How to Use Naloxone Nasal Spray: Lay the person on their back and gently insert the tip of the nozzle into their nostril. Press the plunger to give the dose of Naloxone. **Do not** test the spray before you administer.

Note: Naloxone is unlikely to cause harm if given to someone experiencing a nonopioid overdose, but it won't help either. Naloxone only works for opioid overdoses.

- Perform chest compressions (push hard and fast) or start CPR if trained.
- If no response after 2 to 3 minutes, repeat steps 3 and 4 (alternating nostrils) until the person responds or EMS arrives.

If the person responds, place them in the recovery position.

Provide detailed information when emergency responders arrive.

> For example, the substances involved if known, time of overdose, and if Naloxone was administered.

Tips for Safer Substance Use • Never use alone.

• Try a very small amount first – "start low, go slow."

Opioids are drugs that include legal pain

relievers (like morphine and fentanyl) and

illegal drugs (like heroin). They have a high

risk of addiction. If prescribed, follow the

dosage, know the side effects, keep your

medication safely secured, and dispose of

unused or expired medicine at your local

pharmacy. Learn more in the resources

- If you use with a friend, do not use at the same time.
- Avoid mixing substances.

section at www.wecoss.ca

- Have Naloxone ready. Know how to respond to an overdose.
- Call the National Overdose Response Service 24/7 hotline at **1-888-688-6677** for confidential support when using substances.

If you are experiencing a substance use crisis, call 911, contact Community Crisis Services at **519-973-4435**, or go to your nearest emergency department.

Non-Emergency? The Nurse Police Team helps with non-emergency substance use related incidents within the City of Windsor. Call the Windsor Police Service Non-Emergency line at 519-258-6111 for help.

Found a Needle?

If you find a needle on City of Windsor property, treat it as used and call 311 to report it and arrange for disposal.

If you find a needle on your **private property**, treat it as used and follow these steps:

- Wear gloves to protect from fluids.
- Use tongs or tweezers to pick up the needle by the middle of the syringe, with the sharp end facing down.
- Place the needle in a sharps container or a puncture-proof, sealable container and close it tightly.
- Remove gloves and wash your hands or use hand sanitizer.
- Dispose of the container at a sharps disposal bin or local pharmacy.

Landlords or property managers should contact a biohazard company for large quantities, consider installing sharps disposal bins (from local pharmacies), and report finds to 311 for data collection.

DO NOT:

- Throw loose sharps in the garbage.
- Put sharps in the recycling bin.
- Flush sharps down the toilet.
- Dispose of sharps in bushes, parks, or streets.

A list of 24-hour sharps disposal bin locations can be found in the resources section at

www.wecoss.ca





Save a Life, Carry Naloxone

Naloxone is a life-saving medication that can reverse an opioid overdose. Get a free Naloxone Nasal Spray Kit at participating local pharmacies. Find locations in the resources section at www.wecoss.ca







Witnessing Someone Being Harassed

SIGNS

The person may be distressed, appear fearful, anxious, or is trying to avoid the harasser. Harassment can be verbal abuse, physical intimidation, unwanted touching, stalking, sexual harassment, or public shaming.

- **ACTIONS A** Ensure Your Safety First. Stay Calm, Keep a Safe Distance, or Walk Away if You Feel Unsafe.
 - Call 911 if There's Immediate Danger.

If You Feel Safe and Comfortable to Help, Consider These Steps:

- Address the Harasser Calmly. "That's not OK. Please stop."
- Get Help if You Can't Intervene. Find a friend, bystander, or someone in authority to help or call 911 if the
- Document the Incident if Safe.

situation escalates.

Record the incident or take notes with details like time, location, and what was said. Respect the privacy of the person being harassed when sharing any recordings.

Check In and Offer Support.

Check in with the person being harassed and offer your support.

Report the Incident.

Report the incident or encourage the person being harassed to report it.

Need to Report a Harassment?

Call the Windsor Police Service Non-Emergency Line at 519-258-6111.

If you or someone you know is experiencing domestic violence, please reach out for support. For resources and assistance, contact the Windsor Police Service Non-Emergency Line at **519-258-6111**. If you are in immediate danger, call **911**.

Encountering Someone Experiencing Homelessness

SIGNS

The person may be carrying their personal belongings, using public spaces for resting, seeking assistance, or wearing inconsistent or inadequate clothing for the season.

ACTIONS

- ▲ Ensure Your Safety First. Stay Calm, Keep a Safe Distance, or Walk Away if You Feel Unsafe.
- Call 911 if There's Immediate Danger.

If You Feel Safe and Comfortable to Help, **Consider These Steps:**

- Acknowledge the Person with Respect. Be polite, make eye contact, smile, and avoid making assumptions about them.
- Talk to the Person. "How's your day going?"
- Offer Help. Give a meal, drink, or hygiene supplies (like wipes or bandages).
- **Connect Them to Resources** If the person is receptive to help, connect them with local resources, available on page 13.

Call 311 to request a homelessness response or to report an encampment in your neighbourhood. Outreach teams will make an effort to help people access appropriate services, including harm reduction supports and mental health services.

As a Police Officer, I strongly believe it is important to show care and compassion for people when they need it the most and expect it the least."

Constable Surject Gill

Community Services Branch Windsor Police Service

We are so much more than enforcement. We are people first.



Discrimination/Racism

Witnessing a Conflict Situation

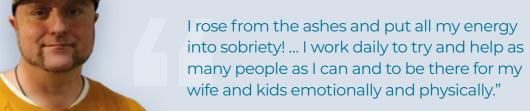
SIGNS

People involved in a conflict may have raised voices, use aggressive language, display threatening physical gestures (e.g., pointing fingers, clenching fists), and be in visible distress or fear.

- **ACTIONS** A Ensure Your Safety First. Stay Calm, Keep a Safe Distance, or Walk Away if You Feel Unsafe.
 - Call 911 if There's Immediate Danger.

If You Feel Safe and Comfortable to Help, Consider These Steps:

- Stay Calm and Non-Confrontational. Use "I" statements instead of "You" statements. "I feel concerned seeing this argument escalating."
- Maintain Calm Body Language. Keep your hands visible, make eye contact, and nod to show you're listening.
- Create a Distraction to Interrupt the Conflict. "I need help with something important. Can you give me a hand?"
- Show Empathy. "I can see that you're really upset right now. It's understandable given the situation."
- Offer Choices and Control. "Would you prefer to discuss this now or would you like to take a moment to cool down first?"
- Set Boundaries if Necessary. "I think it would be helpful if we could keep the discussion focused on the issue, not on personal attacks."
- Get Help if There is Violence or the Situation Continues to Escalate. Call the Windsor Police Non-Emergency Line at 519-258-6111 or call 911 if there is immediate danger.





Witnessing Someone Being Discriminated Against or Experiencing Racism

SIGNS

The person may be subjected to racial slurs, derogatory comments, or insults based on their race or ethnicity. Intentionally excluded someone from an activity and displaying hostile body language, such as glaring or rolling eyes can also be indicators of discriminatory behaviour.

- **ACTIONS** Ensure Your Safety First. Stay Calm, Keep a Safe Distance, or Walk Away if You Feel Unsafe.
 - Call 911 if There's Immediate Danger.

If You Feel Safe and Comfortable to Help, Consider These Steps:

- Stay Calm and Non-Confrontational.
- **Express Your Feelings.** Use "I" statements instead of "You" statements. "I feel uncomfortable when I hear comments like that."
- **Show Support.** Stand next to the person being discriminated against to show support.
- Address the Specific Behaviour. "That joke/comment was offensive."

- Set Boundaries.
 - "I cannot tolerate any form of discrimination or racism. Please stop making these comments."
- Document and Report the Incident. Record the incident or take notes with details like time, location, and what was said. Respect the privacy of the person being discriminated against when sharing any recordings.
- Check In and Offer Support. Check in with the person being discriminated against and offer your support.

Need to Make a Discrimination Complaint?

Call the Human Rights Tribunal of Ontario at 1-866-598-0322.

Were You a Victim of a Hate Crime or Hate-Motivated Incident?

Report online at **www.windsorpolice.ca** or call the Windsor Police Service Non-Emergency Line at 519-258-6111. A hate crime is a criminal act motivated by bias against race, religion, ethnicity, sexual orientation, gender, disability, or similar factors. Hate-motivated incidents include name-calling, racial insults, graffiti, or spreading hateful messages.

Preventing Vandalism on Your Property

SIGNS

May include graffiti, broken windows or doors indicating forced entry, and damaged vehicles. You may also notice scratched signs, litter, or debris across your property.

ACTIONS

- ▲ If Your Property Has Been Vandalized, Ensure Your Safety First and Avoid the Area if You Do Not Feel Safe.
- Call 911 if There's Immediate Danger.

Consider These Steps for Preventing Vandalism:

- Secure Your Property.Use locks, fences, and security systems.
 - Keep Your Property Clean and
- Well-Maintained.
- Install Bright, Motion-Sensor Lighting.
- Join or Start a Neighbourhood Watch Program.

For more information, call the Safety Village at **519-945-5500**.

- Report Vandalism Right Away.
- Document any Damage.
- Clean or Cover Graffiti Quickly.
- Check if Your Property Insurance Covers Vandalism and Graffiti.

Ensure your property is safe and secure through Crime Prevention Through Environmental Design 'CPTED' analysis by completing a self-audit safety checklist available in the **Neighbourhood Safety and Security Handbook**. This handbook covers lighting, landscaping, positive activity generation, territorial reinforcement, multi-unit dwellings, visibility, security and more. Access the self-audit tool and learn more in the resources section at **www.wecoss.ca**

Need to Report Vandalism?

Call the Windsor Police Service Non-Emergency line at **519-258-6111** for vandalism to your private property or call **311** to report graffiti on City of Windsor's public property.

Road Safety Tips

- Adhere to All Traffic Signals, Signs, and Speed Limits.
- Refrain from Using Your Mobile Device or Other Distractions While Driving.
- Ensure that All Passengers Are Wearing Seatbelts at All Times.
- Never Drive Under the Influence of Alcohol or Drugs.
- Be Aware of Other Road Users, Including Pedestrians, Cyclists, and Motorcyclists.

- Always Use Turn Signals When Changing Lanes or Turning.
- Drive Cautiously in Adverse Weather Conditions.
- Regularly Maintain Your Vehicle.
- Give the Right of Way to Emergency Vehicles with Flashing Lights and Sirens.
- Practice Patience When Driving.

Learn more in the transportation section at www.ontario.ca

Need to Report a Dangerous Driver or Traffic Complaint?

Call the Windsor Police Service Non-Emergency Line at **519-258-6111** or report online at **www.windsorpolice.ca**. Call **911** if you see an impaired driver, street racing, or other behaviour that is an immediate danger to public safety.

Road issues including potholes, flooding, or other road maintenance can be reported through 311.

Need to Report an Auto Burglary?

Call 911 if the burglary is in progress or if there is an immediate threat. Otherwise, call the Windsor Police Service Non-Emergency Line at **519-258-6111** or report online at **www.windsorpolice.ca**. Ensure you report the burglary to your auto insurance company as soon as possible.

I have been sober since October 4th, 2004. I have been through numerous challenges that would sink any boat. I have been through so many tragedies, two daughters in Heaven, yet so many miracles. Finding help, I was able to change my whole perception, reveal it to feel it, to heal it, and now I can go through each day and hopefully inspire others to just hold on."

Barbara Mann

Complex Trauma Program, RE/ACT Windsor-Essex



Who Can Help?

For up-to-date information on municipal services, call 311, and for the latest information on mental health, housing, legal, employment resources, and more, call 211.

Health 811

Call 811 for free, secure, and confidential health advice from a registered nurse. Available 24/7.

Legal Assistance Windsor

Call 519-256-7831 for legal and social assistance. Online: www.legalassistanceofwindsor.com

Windsor-Essex Community Health Centre

Call 519-997-2824 ext. 408 or 409 for support navigating the healthcare and social service system, or to access a variety of programs and services.

Online: www.weCHC.org

Windsor-Essex Local Immigration Partnership (WE LIP) 'My New Community Map'

The 'My New Community Map' helps newcomers, immigrants, and refugees find a variety of local programs and services, including child and youth, employment, health, housing, language, mental health and substance use, and more.

Online: www.workforcewindsoressex.com/ mynewcommunitymap/

Windsor-Essex Ontario Health Team (WEOHT)

Access community resources and Mobile Medical Support, including primary care check-ups, wound care, mental health support, substance/addiction services, and more. Find where Mobile Medical Support will be located next at www.weoht.ca/resources

Mental Health and Substance Use Services

For a full list of mental health and substance use services, visit www.wecoss.ca

24-Hour Hotlines

Community Crisis Services

Call **519-973-4435** if you are experiencing a mental health crisis.

Connex Ontario

Call 1-866-531-2600 or text CONNEX to 247247 if you are experiencing problems with gambling, drugs, alcohol, or mental health. Online: www.connexontario.ca

Kids Help Phone

Call 1-800-668-6868 or text CONNECT to

686868 for mental health counselling and mental health support, including accessing community support services.

Online: www.weCHC.org

Ontario Poison Centre

Call 1-800-268-9017 or 911 if your child ingests a drug, or you or someone else is having a bad reaction to a drug.

Suicide Crisis Helpline

Call or text **988** for a safe space to talk if you need help or if you are worried about someone else.

Online: 988.ca

Offers tailored services for:

Indigenous Peoples
International Students
Men
Newcomers
Women
Youth

Local Services

Brentwood Recovery Home

519-253-2441 2335 Dougall Ave

Online: www.brentwoodrecovery.com

Canadian Mental Health Association Windsor-Essex County

519-255-7440

1400 Windsor Ave.

Online: www.windsoressex.cmha.ca

Crossroads

519-252-5456

1980 Ottawa St.

Online: www.crossroadsc4pe.ca

Hôtel-Dieu Grace Healthcare

519-257-5111

1453 Prince Rd

Online: www.hdgh.org

House of Sophrosyne

519-252-2711

5305 Adstoll Ave.

Online: www.sophrosyne.ca

Mental Health and Addictions Urgent Crisis Centre

519-257-5111 ext. 77968 1030 Ouellette Ave.

Online: www.hdgh.org/mhaucc

Mobile Outreach and Support Team (MOST)

226-787-5724

Online: www.hdgh.org/most

Nurse Police Team (NPT)

Pairs police officers and nurses to respond to non-emergency substance use related incidents within the City of Windsor. Program is dispatched through 911 and the Windsor Police Non-Emergency Line at 519-258-6111.

Online: www.windsorpolice.ca

Pozitive Pathways

Offers free harm reduction supplies, such as new needles and other drug equipment. 519-973-0222

511 Pelissier St.

Online: www.pozitivepathways.com

RE/ACT Recovery Education for Addictions and Complex Trauma

519-903-7629

502 Wyandotte St. W.

Online: www.weflourish.ca/react

WE Connect Kids

A place to start if you aren't sure how, where, or what type of mental health service you need. Up to age 18.

Open Monday – Thursday, 8:00am-6:30pm 519-257-5437

3901 Connaught St.

Online:

www.hdgh.org/CYMHCoordinatedAccess

Youth Wellness Hub

Offers mental health and addiction counselling, peer support, primary care, and more. Ages 12-25.

Open Monday - Friday, 1:00pm-7:00pm 519-800-8640

info@youthhubygg.com

215 Eugenie St. W

Online: www.youthhubyqg.com



International Students and **Newcomers**

Multicultural Council of Windsor and Essex County

519-255-1127 245 Janette Ave.

Online: www.themcc.com

South Asian Centre of Windsor



St. Clair College – International and U.S. Students

519-966-1656 2000 Talbot Rd. W

Online: www.stclaircollege.ca/international

University of Windsor – International Student Centre

519-253-3000 ext. 3938 401 Sunset Ave.

Online: www.uwindsor.ca

YMCA of Southwestern Ontario

519-258-9622 500 Victoria Ave.

Online: www.ymcaswo.ca

Services and Resources for People Experiencing Homelessness

Homelessness and Housing Help Hub (H4)

519-254-4828 or 519-253-3806 400 Wyandotte St. E Open Monday - Sunday, 8:00am-12:00am.

The Downtown Mission of Windsor

519-973-5573 875 Ouellette Ave.

Online: www.downtownmission.com

The Inn

Provides supportive housing, counselling, and life skills training for homeless and at-risk youth. Services available 24/7. (Ages 16-24) 519-252-7768 staff@theinnofwindsor.com 1687 Wyandotte St. E

The Salvation Army Windsor Centre of Hope

Online: www.theinnofwindsor.com

519-253-7473 355 Church St.

Online: www.salvationarmywindsor.ca

Street Help

519-977-9200 964 Wyandotte St. E Online: www.street-help.com

Welcome Centre Shelter for Women and Families

Offers free harm reduction supplies, such as new needles and other drug equipment. 519-971-7595

500 Tuscarora St.

Online: www.welcomecentreshelter.com

Windsor-Essex Community Health Centre - Street Health

519-997-2824 711 Pelissier St.

Online: www.wechc.org

Offers tailored services for:

Indigenous Peoples
International Students
Men
Newcomers
Women
Youth

Food Resources

Drouillard Place

519-253-1073 1102 Drouillard Rd.

Feeding Windsor Essex

519-971-7664 999 Drouillard Rd.

Online: www.feedingwindsoressex.ca

St. Mary's Anglican Church

519-253-5221 1983 St. Mary's Gate

Family Services

Can-Am Indian Friendship Centre

519-253-3243 2929 Howard Ave. Online: www.caifc.ca

Drouillard Place

Offers various programs for youth, including after-school activities, counselling, employment training and mentorship. (Ages 6-18) Open Monday - Friday, 8:30am-4:00pm. 519-253-1073

info@drouillardplace.ca 1102 Drouillard Rd. Online: www.caifc.ca

Family Services Windsor-Essex

519-966-5010 1770 Langlois Ave. Online: www.fswe.ca

New Beginnings

Offers various programs for youth, including counselling, employment support, and recreational activities. Ages 16-24. Open Monday – Saturday, 9:00am-6:00pm. 519-254-2363 syannacopoulos@newbe.ca 1015 Highland Ave. Online: www.newbeginningswindsor.com

St. Leonard's House

519-256-1878 491 Victoria Ave.

Online: www.stleonardswindsor.com

The Windsor Youth Centre

Supports with essentials like good and hygiene items. Ages 16-25. Open Monday - Saturday, 4:00pm-9:00pm. 226-674-0006

info@downtownmission.com 1247 Wyandotte St. E

Online: www.downtownmission.com

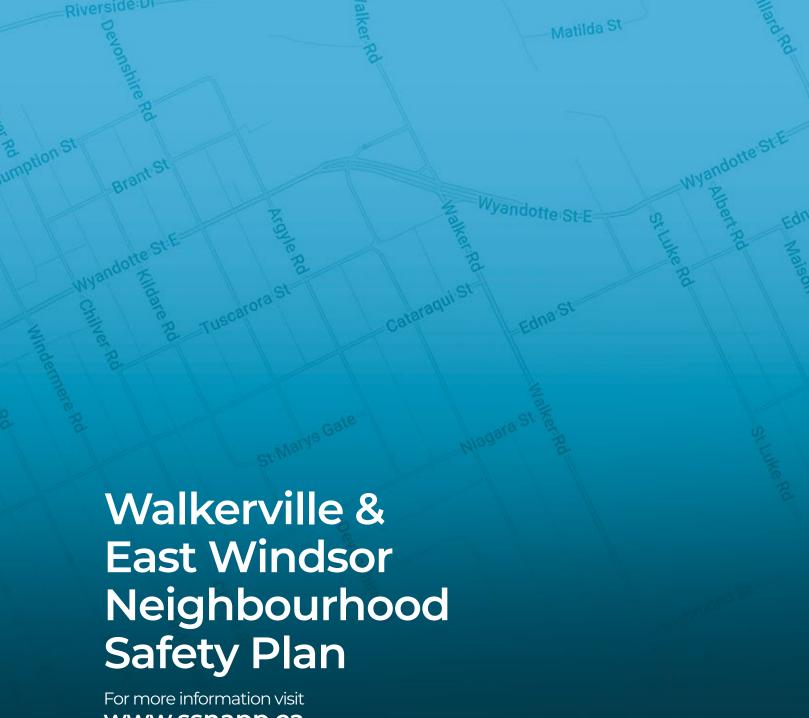
Windsor-Essex Children's Aid Society

Provides support and resources for at-risk youth and their families. Up to age 18. Open Monday - Friday, 9:00am-4:30pm. 519-252-1171

info@essexcountydiversion.com 1671 Riverside Dr. E

Online: www.wecas.on.ca





www.ssnapp.ca

